

DUKES A&W ENTRERPRISES - DEALER/INSTALLER (502) 961-0903 WWW.DUKESAW.COM



DO YOU KNOW WHERE YOUR TRAILER HITCH WAS MADE?

SHOULD YOU CARE?



You've got a lot riding on your hitch and the only thing keeping your truck and your trailer connected are those relatively small pieces of engineered steel. The hitch matters to your safety and the safety of our roads.

That's why we treat the manufacture of your trailer hitch with the respect it deserves. For one, we insist on American-made steel, like the sheet steel we buy from U.S. Steel out of Gary, Indiana or the round bar that becomes the gooseneck ball made at a mill in Norfolk, Nebraska. Where the strength and flexibility of the steel can mean life or death, we trust the U.S. steel mills with their finely controlled processes and specifications we can trust.

A hitch is only as good as the welds holding it together. We insist on making those welds under our roof. And the hard-working, skilled Americans that make the welds do so according to the American Society for Testing and Materials Welding Standard.


We wouldn't have it any other way.


- Joe Works, Owner

A HITCH WHEN YOU NEED IT A LEVEL BED WHEN YOU DON'T

B&W TURNOVERBALL® GOOSENECK HITCH


CONVERTS TO A LEVEL BED IN SECONDS





DEFENDERTM LOCKING GOOSENECK COUPLER

- Integrated lock- Secures your investment with an integrated theft deterrent
- Automatic Latch- Line up the ball, drop the trailer and you're on the road!
- Heavy wall tubing- Above industry standard
- Extra holes- For increased vertical adjustment



LARGE BULL'S-EYE
. Cone shaped coupler makes

lining up easier



OEM BALL & SAFETY CHAIN KIT

- Handle provides leverage for operation and a clean way to carry the ball
- Handle locks in horizontal position to prevent accidental unlatching
- Internal and external components are plated or made from stainless steel for corrosion protection
- Safety chain anchors accommodate commercially available safety chain hooks





RUBBER PLUG covers hole when not ··· towing

B&W GOOSENECK SHORT-BED SOLUTIONS

MORE TURNING CLEARANCE FOR YOUR SHORT-BED TRUCK

***** WARNING:

Turning clearance problems may be encountered when towing gooseneck trailers with short-bed models.

4" EXTENDER OFFSETS BALL 4"

- An accessory to the Turnoverball®
- Moves pivot point rearward four inches
- Removable

-

IDE:IINIIIIP

+4"

4"-

• Made from 3/4" steel plate

20,000 LB. GTW 5,000 LB. VTW DO NOT EXCEED VEHICLE TOW RATINGS LIMITED LIFETIME WARRANTY

EXTEND-A-GOOSE OFFSETS BALL 10"

••••••••

DUCSUITIO

111


- Self-aligning coupler design
- Heavy wall tube with internal gussets provides maximum strength
- Easier hook ups with more clearance at the tailgate and trailer
- Fits all standard 4" I.D. round trailer tubes
- Funnel shaped coupler assists in aligning the trailer with the hitch.
- Accommodates padlock for theft prevention



10"

+10"

.....





A HITCH FOR EVERY TRUCK

With so many fifth-wheel hitches being offered, making a choice can be tough. We're here to help. One of the first questions to ask yourself: "How would I like my trailer hitch to attach to my truck?"

NO RAILS

When we invented the Turnoverball Gooseneck Hitch over 25 years ago, customers loved being able to turn the ball over and have their truck bed free. A few years later, we started asking ourselves if that could be done with a fifth-wheel hitch. It turns out, the answer is 'yes'! Our Companion Fifth-Wheel Hitch uses the same under-bed mounting system as the original Turnoverball and has a single-point attachment. When you're not using it, the Companion is removable and your truck is free to haul something else.

PUCKS


A few years ago, some truck manufacturers started offering a mounting system for fifthwheels as a factory option in new trucks. These mounting systems use 'pucks', arranged at different spacing as a means for attachment. We build Companion Bases that work with these pucks at the four corners.

RAILS

While permanent rails in a truck aren't for everybody, they are still a preferred method of attachment for some. Our Patriot line was born when customers asked us to take the lovable features of the Companion, but mount them on industry standard rails. So, we did. The Patriot, like all of our products, is made in America.

B&W COMPANION™ INSTALLS AND REMOVES EASILY






1. Companion[™] Installed



3. Remove Base



2. Remove Coupler



4. Use your truck bed for something else





TOWING WITH A SHORT-BED TRUCK

Another important consideration when deciding on a fifth-wheel hitch is this: SLIDER OR NO SLIDER?

A sliding hitch allows you to move the pivot point of the hitch rearward when maneuvering so that your trailer nose doesn't hit the cab of your truck. There are several schools of thought on this question, but it really comes down to personal preference.

If you have a short-bed truck and you anticipate doing a lot of tight turns and maneuvering into campgrounds, you should consider a slider.

On the other hand, we sold thousands of hitches that were stationary before we built our first slider. Many RV owners have opted to just 'watch carefully' when making tight turns.

Slider or no Slider, it's important to know how much turning clearance you have. See our video on how to measure this distance on our website.



NO RAILS



NEED ROOM TO MANEUVER? OF COURSE YOU DO!

PUCKS





Tight tolerances in the sliding mechanism means smooth movement without the rattle.



······ Patriot Slider

THE B&W. DIFFERENCE

A LINE OF FIFTH-WHEEL HITCHES BASED ON A SINGLE GOAL: CREATE A SMOOTH, WORRY-FREE RIDE.

JAWS

Wrap-around jaws fit your kingpin perfectly, eliminating sloppy starts and stops. Our tolerances are +/- .002 inch, about the thickness of a piece of paper.



CAM-ACTION HANDLE

Open the cam-action handle and our jaws release-every time. Even when parked on unlevel sites.



POLYURETHANE BUSHINGS

The entire coupler rides on polyurethane bushings to provide a quiet, rattle-free towing experience.

OMPANION Wheel Hitch

WHICH HITCH IS RIGHT FOR YOU?

NO RAILS



The **Companion**[™], adored by RVers, was designed to address the issue of sloppiness in hitches. The result is a smooth, quiet, cushioned ride. And it's removable so you can free up your truck bed when you aren't towing.

CTW 20 000 LBC _ VTW 5 000 LBC



NO RAILS

The **Companion Slider** has all the benefits that customers love about our Companion, but adds the additional turning clearance you might need with a short-bed truck. It has an automatic latch in both directions, 12 inches of rearward travel and it's removable.

NO RAILS

The **Companion Flatbed.** It's the Companion only smaller. The same coupler used on the Companion is attached to a low-profile base. It's designed to be used with steel flatbeds.



PUCKS

The **Companion for Ford, GM** and **Ram Pucks** have all the things that you love about the Companion, but it's designed to work with the factory hitch platform. Instead of the singlepoint attachment with the traditional Companion, it utilizes the factory four-puck system.

FORD & GM: GTW 20,000 LBS. - VTW 5,000 LBS. RAM: GTW 25,000 LBS. - VTW 6,250 LBS.

Utilizes the factory installed hitch platform

1" thick cast, wrap-around jaws

Cam-action handle works even in a bind

Polyurethane bushings for a smooth ride

FORD & GMC: Height adjustment 16.75", 17.75", 18.75" RAM: Height adjustment 17", 18", 19"

Side-to-side dampening

LIMITED LIFETIME WARRANTY

GT W 20,000 LBS V T W 5,000 LBS.	GIW
Utilizes B&W's under-bed mounting system, that also accommodates a gooseneck ball	Utilizes that als
1" thick cast, wrap-around jaws	1" thi
Cam-action handle works even in a bind.	Cam-a
Polyurethane bushings for a smooth ride	Polyur ride

Height adjustment 16^{1/4}", 17^{1/4}", 18^{1/4}"

Side-to-side dampening

LIMITED LIFETIME WARRANTY

GTW 20,000 LBS. - VTW 5,000 LBS. Utilizes B&W's under-bed mounting system, that also accommodates a gooseneck ball 1" thick cast, wrap-around jaws Cam-action handle works even in a bind Polyurethane bushings for a smooth ride

Height adjustment 17", 18", 19"

Side-to-side dampening

LIMITED LIFETIME WARRANTY

GTW 22,000 LBS. - VTW 5,500 LBS.

Utilizes B&W's flatbed mounting system GNRK1500

1" thick cast, wrap-around jaws

Cam-action handle works even in a bind

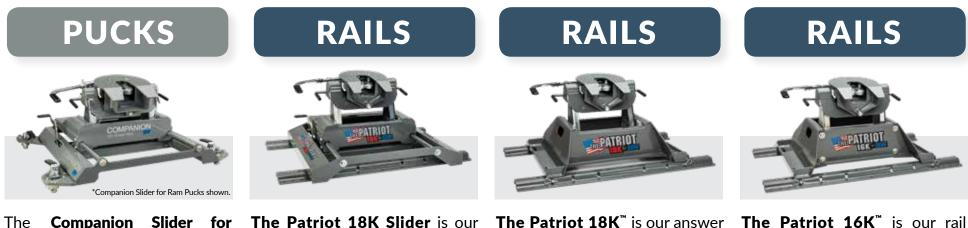
Polyurethane bushings for a smooth ride

No adjustment

Side-to-side dampening

LIMITED LIFETIME WARRANTY

The hitch may be small, but don't underestimate its importance. This engineered metal can make the difference between a comfortable ride and a nail-biter. We developed a line of fifth-wheel hitches based on a single goal: create a smooth, worry-free ride.



Ford. GM and Ram Pucks have all the things that you love about the Companion, but it's designed to work with the factory hitch platform. Instead of the single-point attachment with the traditional Companion, it utilizes the factory four-puck system.

The Patriot 18K Slider is our rail mounted hitch now available with 12 inches of slide for maneuvering a short-bed truck.

to the rail mounted imports offered by our competitors. Designed as a less-expensive, lighter-weight alternative to its big brother, the Companion, with many of the same great features.



GTW 20,000 LBS VTW 5,000 LBS.	GTW 18,000 LBS
Utilizes the factory installed hitch platform	Utilizes standard RVR3200
1" thick cast, wrap-around jaws	3/4" thick cast, w
Cam-action handle works even in a bind	Automatic latching slide
Polyurethane bushings for a smooth ride	Sturdy center supp binding during slid
FORD & GMC: Height adjustment 16.75", 17.75", 18.75" RAM: Height adjustment 17", 18", 19"	Polyurethane bus ride
Side-to-side dampening	Height adjustmen
LIMITED LIFETIME WARRANTY	LIMITED LIFET

S. - VTW 4,500 LBS. rails including B&W's vrap-around jaws ig in both directions of

port of rails means no

ding shings for a smooth

nt 17", 18", 19"

LIMITED LIFETIME WARRANTY

GTW 18,000 LBS. - VTW 4,500 LBS.

Utilizes standard rails including B&W's **RVR3200**

3/4" thick cast, wrap-around jaws

Cam-action handle works even in a bind

Polyurethane bushings for a smooth ride

Height adjustment 16", 17", 18", 19"

Side-to-side pivot with spring cushioning

LIMITED LIFETIME WARRANTY

GTW 16,000 LBS. - VTW 4,000 LBS.

Utilizes standard rails including B&W's RVR3200

3/4" thick cast, wrap-around jaws.

Cam-action handle works even in a bind.

Polyurethane bushings for a smooth ride.

Height adjustment 16", 17", 18", 19"

Side-to-side pivot with spring cushioning

LIMITED LIFETIME WARRANTY

B&W TOW & STOW STOWS UNDER THE VEHICLE WHEN NOT IN USE



Rotate the Ball

To the Desired Size



Adjust the Height

Raise or Lower





2 1/2" Shank



LIMITED LIFETIME WARRANTY

Stow the Hitch

Under the Vehicle

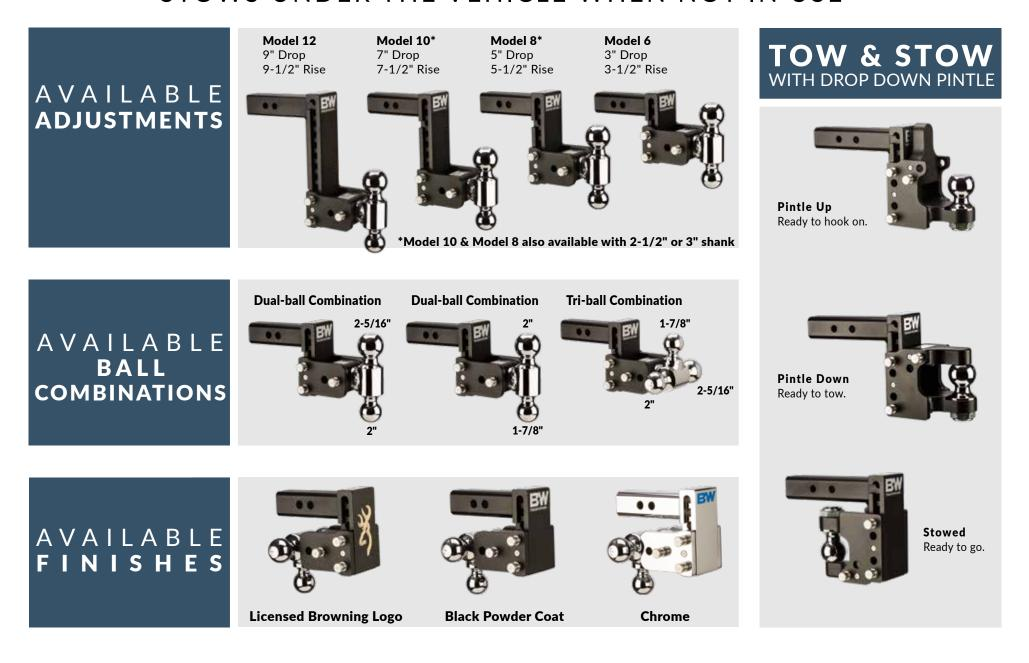


TIRED OF SWITCHING BALLMOUNTS?

1 HE LEVEL



B&W TOW & STOW STOWS UNDER THE VEHICLE WHEN NOT IN USE





- Three Piece
 Interlocking Design
- Six Point Frame Mount
- Grade 8 Mounting Hardware
- Boxed for Product Protection and Easier Shipping



B&W AMERICAN MADE

HEAVY-DUTY TOWING ACCESSORIES





HEAVY-DUTY BALL MOUNTS

HIGH GLOSS POWDER COAT FINISH

Part #	Drop	Shank
BMHD30010	2" Drop	2" x 6" Shank
BMHD30011	2" Drop	2" x 8" Shank
BMHD30012	4" Drop	2" x 6" Shank
BMHD30013	4" Drop	2" x 8" Shank
BMHD30014	6" Drop	2" x 6" Shank
BMHD30210	2" Drop	2.5" x 6" Shank
BMHD30212	4" Drop	2.5" x 8" Shank
BMHD30214	6" Drop	2.5" x 6" Shank

DO NOT EXCEED VEHICLE TOW RATINGS

CLASS

 \bigvee


16,000 LB. GTW

1,600 LB. VTW



HEAVY-DUTY PINTLE PLATE HIGH GLOSS POWDER COAT FINISH

Part #	Hole	Position	Shank
PMHD14001	6 Hole,	2 Position,	2" x 9" Shank
PMHD14002	8 Hole,	3 Position,	2" x 9" Shank
PMHD14003	8 Hole,	3 Position,	2" x 11" Shank
PMHD14004	14 Hole,	6 Position,	2" x 13" Shank
PMHD14005	14 Hole,	6 Position,	2" x 15" Shank
PMHD14202	8 Hole,	3 Position,	2.5" x 9" Shank



HITCH BALLS

SPECIALTY AND HEAT TREATED

Heat Treated

Chrome Finish

Part #	Ball Diameter	Shank Diameter	Shank Length	Max Load	Rise	Threads Per Inch	Finish
HB94001	2-5/16"	1"	2-1/2"	12K	No Rise	14	Heat Treated
HB94002	2-5/16"	1-1/4"	2-1/2"	24K	1"	12	Heat Treated
HB94003	2-5/16"	1-1/4"	3-1/4"	24K	1"	12	Heat Treated
HB94004	2-5/16"	1-1/4"	2-1/2"	30K	No Rise	12	Heat Treated
HB94005	2-5/16"	1-1/2"	2-3/4"	30K	1"	12	Heat Treated
HB94006	2-5/16"	1-1/2"	2-3/4"	30K	2"	12	Heat Treated
HB94007	2-5/16"	1-3/8"	2-3/4"	30K	1"	12	Heat Treated
HB94008	3"	2"	3-1/4"	30K	No Rise	12	Heat Treated
HB94009	2-5/16"	2"	3-1/2"	30K	No Rise	4.5	Heat Treated
HB94011	2-5/16"	2-3/16"	4"	30K	No Rise	n/a	Heat Treated
HB94012	Ball Collar	2.199 ID	2" Tall				Untreated
HB94013	Ball Collar	2.199 ID	3" Tall				Untreated
HB94050	2-5/16"	1-1/4"	2-1/2"	16K	No Rise	12	Chrome

TRIPLE TOW BALL MOUNT HIGH GLOSS POWDER COAT FINISH

BMTT31004 Triple Tow Ball Mount







B&W_{TH}**CAB PROTECTOR**

BUILT TO PROTECT. DESIGNED TO FIT.

The cab protector and a glass window is all that stands between you and that heavy load of equipment in the bed of your truck. That's why B&W makes sure it's strong enough to protect your cab. But we couldn't overlook the way it makes the truck look. That's why it's designed to fit.

Tie down bracket



BEACON LIGHT BRACKET



5



IT'S OUR POLICY TO STAND BEHIND OUR PRODUCTS

We are confident that our products are made without design or quality defects. However, if you believe that one of our products doesn't live up to our standards, we would make it right with you, our customer.

If your product suffers damage because of an accident or misuse on your part, we would work with you to get you back on the road with as little cost and hassle to you as possible, because that is just being a good neighbor.

We can't keep your product in 'new' condition and your product and the finish will age through normal wear and tear. You should only use our products in the manner intended in their design. Most of our products require some minimal maintenance to continue to work as they did when they were new.

We appreciate it when our customers register their products with us. However, we offer our warranty regardless.

To register your product or download a copy of our limited lifetime warranty call us at 800-248-6564 or visit www.bwtrailerhitches.com/warranty.

TRAILER HITCHES

Dukes A&W Enterprises 1000 Industrial Blvd Louisville, KY 40219 502-961-0903

www.dukesaw.com